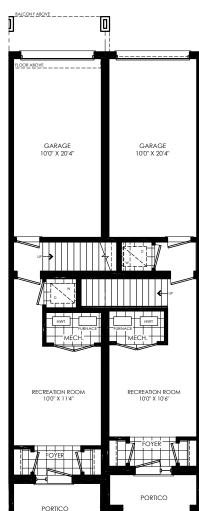
TH-1 BRISTLECONE 1331 S.F. & TH-2 COTTONWOOD 1290 S.F.

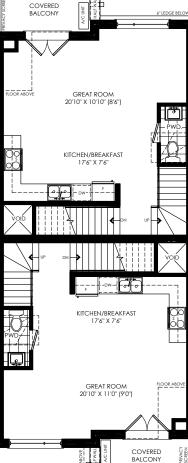
MAIN FLOOR PLAN

URBAN TOWNS



n

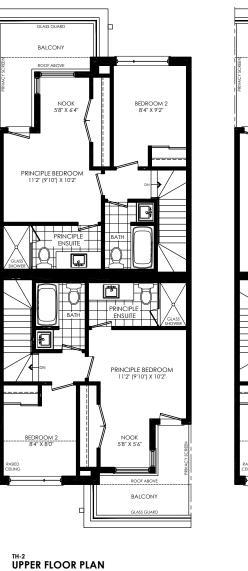
URBAN TOWNS




ROOF BELOW

TH-2 MAIN FLOOR PLAN

 $\cap \circ$



TH-1 UPPER FLOOR PLAN



TH-1 (ALTERNATE 3 BEDROOM) UPPER FLOOR PLAN

BALCONY

ROOF ABOV

TH-2 ELEV 1 GROUND FLOOR PLAN TH-1 ELEV 1 GROUND FLOOR PLAN

All floorplans & renderings are artist's concepts only. Size of rooms & square footage shown are approximate, subject to change and may not be drawn to scale. Meter locations may vary. Location of furnace, A/C unit and hot water tank may vary. Models may be reversed from shown above. Steps & grading may vary per plan. E & OE.